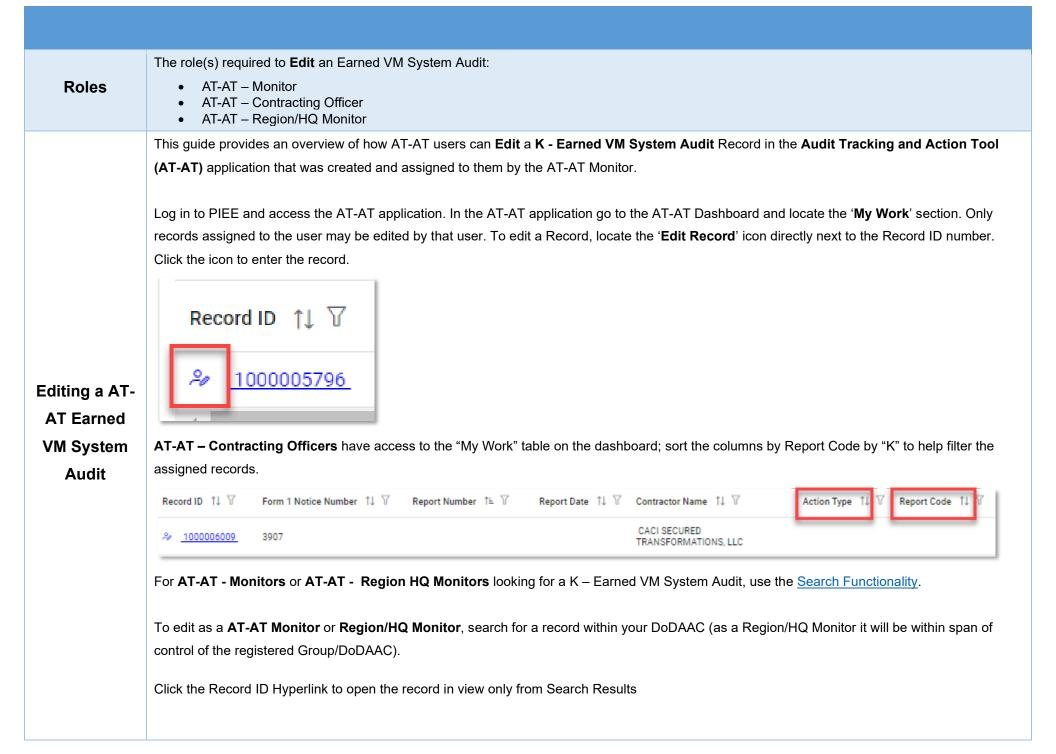
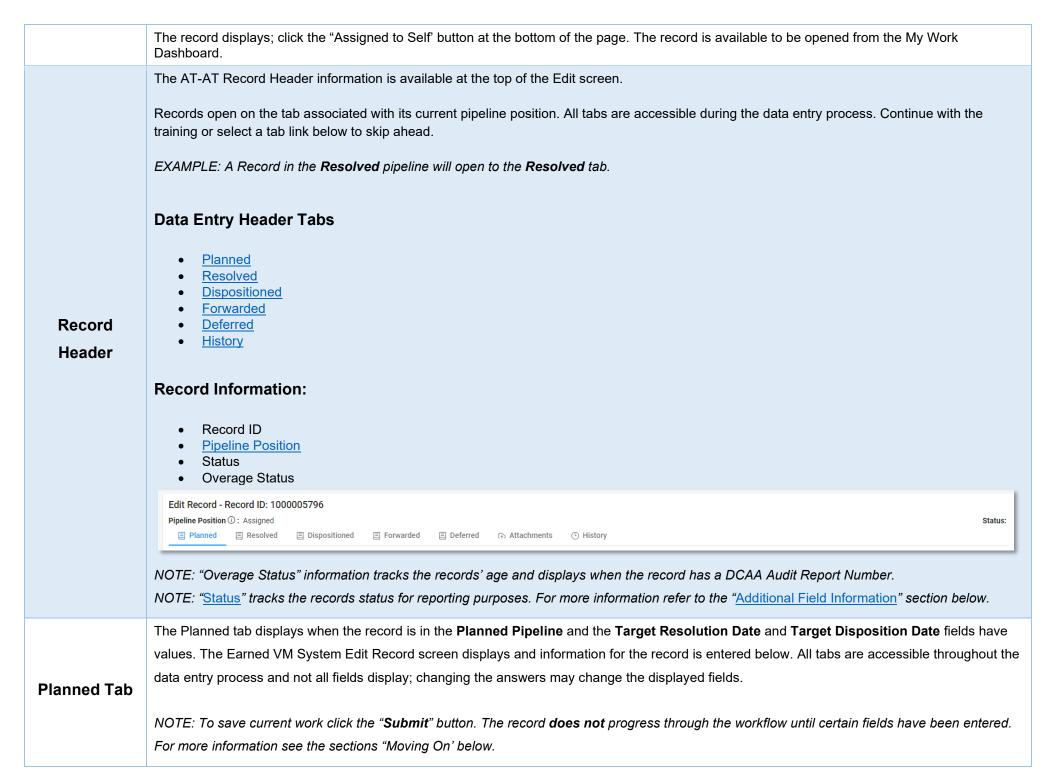
		Da	ita Entry			-	tem Au	dits		
	Homepage		AT-AT Module		Reference Gu		My Work		Edit Record	
Table	of Contents	s								
										1
-		-								
Record I	nformation:									2
Planned T	ab									2
Record F	Return									3
Contract	or Profile									3
Editing th	he Assigned Contra	actor								3
Sub-P	op-up Page Name	: Record Edi	it - Contractor Search							3
Searcl	h Results									3
Data Ent	try Fields									4
Sectio	n Name: Record T	уре								4
Sectio	n Name: Record Is	ssuer Point c	of Contact Informatior							4
Sectio	n Name: Record D	Details								4
Sectio	n Name: Business	Systems De	etails							5
Sectio	n Name: Deficienc	y Fields								5
Sectio	n Name: Managen	ment Review	and Concurrence Fie	elds						5
Sectio	n Name: Legal Re	view Fields								5

Other Record Details	
Section Name: Board of Review Fields	6
Section Name: Actual Resolution Fields	
Section Name: Record to Contracting Officer	
Moving On	6
How to Move from Planned to	7
Resolved Pipeline Position	7
Back to Assigned Pipeline Position	7
Deferred Pipeline Position	7
Resolved Tab	7
Data Entry Fields	7
Other Record Details	7
Section Name: Legal Review Fields	7
Section Name: Initial Determination Fields	7
Section Name: Legal Review Fields	8
Section Name: Board of Review Fields	8
Section Name: Actual Disposition Fields	9
Moving On	9
How to Move from Resolved to	9
Dispositioned Pipeline Position	9
Back to Planned Pipeline Position	9
Deferred Pipeline Position	9
Dispositioned Tab	9
Section Name: Record Details	
Email Notification to DCAA	
Moving On	11

How to Move from Dispositioned to	
Forwarded Pipeline Position	
Back to Resolved Pipeline Position	
Deferred Pipeline Position	
Forwarded Tab	
Section Name: Record Details	
Moving On	
How to Move from Forwarded to	
Closed Pipeline Position	
Back to Disposition Pipeline Position	
Deferred Tab	
Section Name: Record Details	
Section Name: Reopen Details	
Moving On	
How to Move from Deferred Back to	
Planned Pipeline Position	
Resolved Pipeline Position	
Dispositioned Pipeline Position	
History Tab	
History tab entries:	
Record Submit	
Information provided on the Success screen:	
Closed	
Closing a Record	
Reopening a Record	
Reclose a Record	

Archived	16
Additional Information	. 17
Print Record	. 17
Record Header	. 17
Dropdown Fields/Lists	.18
Additional Field Information	.18





Record Return

If a Record requires changes from the AT-AT - Monitor, return it by moving it back to the **Assigned** pipeline position.

To return the record, under the **Record Details** section remove the date(s) from the **Target Resolution Date**, **Target Disposition Date**, and **Actual Resolution Date** fields if entered and click the Submit button.

NOTE: A user may need to search for another record to assist with data entry

Contractor Profile

- Contractor Name
- CAGE Code
- DUNS
- UEI
- City
- State
- Cognizant CMO DoDAAC
- Cognizant CMO

Buttons:

Edit Contractor

Editing the Assigned Contractor

Review the information for the currently assigned Contractor and update, if necessary.

Sub-Pop-up Page Name: Record Edit - Contractor Search

Enter Contractor Search Criteria

- Contractor Name (parameters: Contain / Equals To / Starts With)
- Contractor Cage (parameters: Contain / Equals To / Starts With)

Search Results

Sub-Pop-up Page Name: Record Edit – Select Contractor

Table Name: Choose a Contractor from Search Results

- Contractor Name
- CAGE
- DUNS
- UEI
- Cognizant CMO DoDAAC
- Cognizant CMO

Buttons:

- Back
- X (Close)

Click the **Contractor Name** hyperlink to choose a new contractor.

Data Entry Fields

Section Name: Record Type

- Agency/Organization Issuing Report * (options: Select / DCAA / DCMA / Host Nation / Third Party / Other)
- Report Type * (options: Select / Audit / Report / Memo / DCMA Other / Other)
- Report Code * (options: Select / B Business Systems / C Claims and Equitable Adjustments / D Post Award / E CAS and DS / F Operation Audits and Operation Audit Follow-Up / G – Incurred Costs and Settlement of Final Indirect Cost Rates / H – Pre-Award Contract / I – Other / J – Terminations / K – Earned VM System) (Users must select Report Code "K" for an Earned VM System Audit)
- Status (Field displays if "DCAA Audit Report Number" is populated)
- Report Number * (Field displays if 'Agency/Organization Issuing Report' is not "DCAA" or "Third-Party"))
- DCAA Audit Report Number * (Field displays when "DCAA" or "Third Party" is selected in the Agency/Organization Issuing Report" field)
- <u>Memo Number</u> * (Field displays when "Memo" is selected in the 'Report Type' field)
- Report Class * (options: Reportable / Non-Reportable) (Field displays when "DCAA" or "Third Party" is selected in the 'Agency/Organization Issuing Report' field and Report Type "Audit" is selected in the 'Report Type' Field)

Section Name: Record Issuer Point of Contact Information

- Issuer First Name *
- Issuer Last Name *
- Issuer Email *
- Issuer Address *
- Issuer Phone *
- DCAA FAO code * (Field displays when "DCAA" or "Third Party" is the selected Organization in the 'Agency/Organization Issuing Report' field)

Section Name: Record Details

- Action/Report Title
- Report Date *
- Original Audit Report Date (Field displays if 'DCAA Audit Report Number' has an "S#" at the end indicating it's a supplemental audit)
- Date Report Received *
- Action Type (options: CAS / CBS / FICR / SubRecord / Form 1 / Terminations / Other (i.e., Defective Pricing, External Restructuring, etc.)
- Audit Opinion * (options: Qualified / Unqualified / Disclaimed / Adverse / Not Applicable / Other) (Audit Opinion options vary depending on the Report Code selected) (Field displays when "DCAA" or "Third Party" is selected in the 'Agency/Organization Issuing Report' field and Report Type "Audit" is selected in the 'Report Type' Field)
- Reason Code
- <u>Target Resolution Date</u> (Fields display when a date is entered in the 'Report Date' field)
- Revised Target Resolution Date * (Field displays when a past or present date is entered in the 'Target Resolution Date' field AND 'Actual Resolution Date' does not have a value)
- Target Disposition Date
- <u>Revised Target Disposition Date</u> * (Field displays when a past date is entered in the 'Target Disposition Date' field AND Actual Disposition Date has no value)

Section Name: Business Systems Details

- Report Findings * (options: Yes / No)
- CO Required to Issue Notice of Initial Determination * (options: Yes / No-Issuing Final Determination)

Section Name: Deficiency Fields

(Fields display when "Yes" is selected in the 'Report Findings' field)

- Significant Deficiencies Reported? * (options: Yes / No)
 - (Field displays when "Yes" is selected in the 'Significant Deficiencies Reported?' field)
 - CO Agrees Significant Deficiencies Exists (options: Yes / No)

Section Name: Management Review and Concurrence Fields

- Management Review and Concurrence of Resolution and Disposition Documents Required? (Auto populates and read-only "Yes")
- Date Resolution Documents Submitted for Management Review and Concurrence *
- Date Resolution Management Review and Concurrence Completed *

Section Name: Legal Review Fields

- Legal Review of Resolution Documents Resolution Documents * (options: Yes / No) (Fields display when "Yes" is selected in the 'Legal Review of Resolution Documents Required/Requested' field)
 - Resolution Documents Submitted for Legal Review Date *
 - Date Legal Review of Resolution Documents Completed *

Other Record Details

Section Name: Board of Review Fields

- Board of Review Required/Requested (options: Yes / No / Not Applicable) (Field displays when "Yes" is selected in the 'Board of Review Required/Requested' field)
 - o Board of Review Request Date
 - Board of Review Held? (options: Yes / No / Not Applicable)
 - (Fields display when "Yes" is selected in the 'Board of Review Held' field)
 - Board of Review Date
 - (Fields display when "No" is selected in the 'Board of Review Held' field)
 - Board of Review Waiver (options: Yes / No / Not Applicable)
 - (Field displays when "Yes" in the 'Board of Review Waiver' field)
 - Board of Review Waiver Date

Section Name: Actual Resolution Fields

• Actual Resolution Date

Section Name: Record to Contracting Officer

- Assignment Comments
- Contracting Officer Name
- Contracting Officer Email
- Contracting Officer Phone
- Contracting Officer DoDAAC
- Cognizant DCMA/Other Contracting Office
- Assigner Email
- Assigner Name

Remarks

• Remarks (One field across all tabs)

Moving On

Click the **Submit** button to save/submit all edits made on the record. Otherwise, continue on by selecting the appropriate tab located in the record header. Moving the record through the pipeline positions requires specific fields to be entered; for more information refer to the "**How to Move from Planned to**" section below.

	How to Move from Planned to
	Resolved Pipeline Position
	Under the Board of Review Fields section enter the date into the Actual Resolution Date field and click the Submit button.
	Back to Assigned Pipeline Position
	Under the Record Details section remove the date(s) from the Target Resolution Date , Target Disposition Date , and Actual Resolution Date fields if entered and click the Submit button.
	Deferred Pipeline Position
	Under the Record Details section in the Deferred tab enter the response into the In Litigation/Criminal Investigation Involvement field and click the Submit button.
	The Resolved tab displays when the record is in the Resolved Pipeline and the Actual Resolution Date field has a value. The Earned VM
	System Edit Record screen displays and information for the record is entered below. All tabs are accessible throughout the data entry process and not all fields display; changing the answers may change the displayed fields.
	NOTE: To save current work, click the " Submit " button. The record does not progress through the workflow until certain fields have been entered. For more information see the section "Moving On" below.
	Data Entry Fields
Resolved Tab	Other Record Details
	Section Name: Legal Review Fields
	 Legal Review Required for Disposition Documents * (options: Yes / No) CLG Review Required? * (options: Yes / No) (Fields display when "Yes" is selected in the 'CLG Review Required' field) Date Documents Submitted for CLG Review *
	Section Name: Initial Determination Fields
	(Section displays when "Yes" is selected in the 'CO Required to Issue Notice of Initial Determination' field)

- Contractor Response to Initial Determination Received? (options: Yes / No)
- Date Contractor's Response to Initial Determination Received *

(Fields display when "Yes" is selected in the 'CO Required to Issue Notice of Initial Determination' field)

- Did Contractor Submit an Acceptable Unsolicited CBS CAP? (options: Yes / No)
 - (Field displays when "Yes" is selected in the 'Did Contractor Submit an Acceptable Unsolicited CBS CAP?' field)
 - Date Acceptable Unsolicited CBS CAP Received
- Date CO Consulted with FS/Auditor
- Does CO Need More Than 30 Calendar Days to Issue CBS Final Determination? (options: Yes 45 Calendar Days / Yes-More than 45 Calendar Days / No Extension Needed)

(Fields display when "Yes – 45 Calendar Days" or "Yes-More than 45 Calendar Days" is selected in the 'Does CO Need More Than 30 Days to Issue CBS Final Determination' field)

o Date CO Submitted Extension Request to Issue CBS Final Determination to Management

(Field displays when any date is entered in the 'Date CO Submitted Extension Request to Issue CBS Final Determination to Management' field and "Yes – 45 Calendar Days" is selected in the 'Does CO Need More Than 30 Calendar Days to Issue CBS Final Determination?' field)

- Date Management Granted CO Extension (To 45 Days) to Issue CBS Final Determination (Field displays when any date is entered in the 'Date CO Submitted Extension Request to Issue CBS Final Determination to Management' field and "Yes – More than 45 Calendar Days" is selected in the 'Does CO Need More Than 30 Calendar Days to Issue CBS Final Determination?' field)
- Date Management Granted CO Extension (Past 45 Days) to Issue CBS Final Determination
- Approved Extended Due Date for CBS Final Determination
- Do Significant Deficiencies Still Exist? (options: Yes / No)

Section Name: Legal Review Fields

- Legal Review Required for Disposition Documents * (options: Yes / No)
 - Fields display when "Yes" is selected in the 'Legal Review Required for Disposition Documents' field
 - Disposition Documents Submitted for Legal Review Date *
 - Date Legal Review of Disposition Documents Completed *
- Date Disposition Documents Submitted for Management Review and Concurrence *
- Date Disposition Management Review and Concurrence Completed *

Section Name: Board of Review Fields

- Board of Review Required/Requested (options: Yes / No / Not Applicable)
 - (Field displays when "Yes" is selected in the 'Board of Review Required/Requested' field)
 - Board of Review Request Date
 - Board of Review Held? (options: Yes / No / Not Applicable)
 - (Fields display when "Yes" is selected in the 'Board of Review Held' field)
 - Board of Review Date
 - (Fields display when "No" is selected in the 'Board of Review Held' field)
 - Board of Review Waiver (options: Yes / No / Not Applicable) (Field displays when "Yes" in the 'Board of Review Waiver' field)
 - Board of Review Waiver Date

Section Name: Actual Disposition Fields

(Field displays when a past or present date is entered in the 'Actual Resolution Date' field)

• Actual Disposition Date

Remarks

• Remarks (One field across all tabs)

Moving On

Click the **Submit** button to save/submit all edits made on the record. Otherwise, continue on by selecting the appropriate tab located in the record header. Moving the record through the pipeline positions requires specific fields to be entered; for more information refer to the **"How to Move from Resolved to"** section below.

How to Move from Resolved to

Dispositioned Pipeline Position

Under the Disposition Document Fields section enter the date into the Disposition Date field and click the Submit button.

Back to Planned Pipeline Position

Under the Board of Review Fields section remove the date from the Actual Resolution Date field and click the Submit button.

Deferred Pipeline Position

Under the **Record Details** section in the **Deferred** tab enter the response into the **In Litigation/Criminal Investigation Involvement** field and click the **Submit** button.

 The Dispositioned tab displays when the record is in the Dispositioned Pipeline and the Disposition Date field has values. The Earned VM

 Dispositioned
 System Edit Record screen displays and information for the record is entered below. All tabs are accessible throughout the data entry process and not all fields display; changing the answers may change the displayed fields.

NOTE: To save current work click the "**Submit**" button. The record **does not** progress through the workflow until certain fields have been entered. For more information see the sections "Moving On' below.

Section Name: Record Details

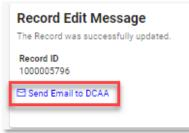
- Initial Determination Timeliness (Answer is auto populated based on the equation "Date Audit/Report Received" "Actual Resolution Date")
- Final Determination Timeliness (Answer is auto populated based on the equation "Date Audit/Report Received" "Disposition Date") (Field displays when a date is entered into the 'Disposition Date' field)
 - o Document Forward Date

Remarks

• Remarks (One field across all tabs)

Email Notification to DCAA

If "DCAA" or "Third Party" is selected in the Agency/Organization Issuing Report field and the Document Forward Date is entered, then an email must be sent to DCAA. After clicking "Submit" a "Send Email to DCAA" link appears on the success page.



Click the link and an email will auto populate addressed to the appropriate DCAA contact, which is based on the **DCAA FAO Code** entered. The email alerts the contact that the record has been dispositioned and will include the **DCAA Audit Report Number** and **Record ID** in the subject line and the **Dispositioned Date** and **Document Forward Date** in the body.

\triangleright	То	dcaa-fao6061@dcaa.mil			
Send	Cc				
	Subject	Document Forwarded - DCAA Audit Report Number 12345678A12345678 (Record ID 1000005796)			
Record has l	Record has been dispositioned. The following documents are attached to this email:				
Disposition Date: 2022/08/15					
Document Forwarded Date: 2022/08/30 Total Questioned Costs Amount: \$10000					
Total Questi	ioned Costs Su	stained Amount: \$888			

Moving On

Click the **Submit** button to save/submit all edits made on the record. Otherwise, continue on by selecting the appropriate tab located in the record header. Moving the record through the pipeline positions requires specific fields to be entered; for more information refer to the **"How to Move from Dispositioned to"** section below.

How to Move from Dispositioned to

Forwarded Pipeline Position

Under the **Record Details** section enter the date into the **Document Forward Date** field and click the **Submit** button.

Back to Resolved Pipeline Position

Under the Disposition Document Fields section remove the date from the Disposition Date field and click the Submit button.

Deferred Pipeline Position

Under the **Record Details** section in the **Deferred** tab enter the response into the **In Litigation/Criminal Investigation Involvement** field and click the **Submit** button.

	The Forwarded tab displays when the record is in the Forwarded Pipeline and the Document Forward Date field has a value. The Claims and
	Equitable Adjustment Edit Record screen displays and information for the record is entered below. All tabs are accessible throughout the data entry
	process and not all fields display; changing the answers may change the displayed fields.
	NOTE: To save current work click the "Submit" button. The record does not progress through the workflow until certain fields have been entered.
	For more information see the sections "Moving On' below.
	Section Name: Record Details
	Method of Document Transmittal (options: Email / Fax / Automatically sent by System) (Field displays when any answer is selected in the 'Method of Document Transmittal' field)
	 All CO Actions Completed (options: Yes / No) (Fields display when "Yes" is selected)
	 Action Completed Date (<i>Field is auto populated with today's date</i>) Record Closed Date (<i>Field is auto populated with today's date</i>)
Forwarded	Remarks
Tab	Remarks (One field across all tabs)
	Moving On
	Click the Submit button to save/submit all edits made on the record. Otherwise, continue on by selecting the appropriate tab located in the record
	header. Moving the record through the pipeline positions requires specific fields to be entered; for more information refer to the "How to Move
	from Forwarded to" section below.
	How to Move from Forwarded to
	Closed Pipeline Position
	Under the Record Fields section enter "Yes" into the All CO Actions Completed? field and click the Submit button.
	Back to Disposition Pipeline Position
	Under the Record Details section remove the date from the Document Forward Date field and click the Submit button.

	The Deferred tab displays when the record is in the Deferred Pipeline and the In Litigation/Criminal Investigation Involvement field has a
	value. The Earned VM System Edit Record screen displays and information for the record is entered below. All tabs are accessible throughout the
	data entry process and not all fields display; changing the answers may change the displayed fields.
	NOTE: To save current work click the "Submit" button. The record does not progress through the workflow until certain fields have been entered.
	For more information see the sections "Moving On' below.
	Section Name: Record Details
	 In litigation (options: Yes / No) (Field displays when "Yes" is selected in the 'In Litigation' field)
	 Docket Number (Field displays when "Yes" is selected in the 'In Litigation' or the 'Criminal Investigation Involvement' field)
	 Deferred Status Date (Field displays when a date is entered in the 'Deferred Status Date' field)
	 Deferred Status Removed Date
Deferred Tab	Section Name: Reopen Details
	(Section displays when the record is reopened)
	 Record Reopened Due to Appeal (options: Yes / No) (Field displays when "Yes" is selected in the 'Record Reopened Due to Appeal' field) Appealed Amount Recovered/Sustained (Field displays when "No" is selected in the 'Record Reopened Due to Appeal' field) Other Reason Record Reopened *
	Remarks
	Remarks (One field across all tabs)
	Moving On
	Click the Submit button to save/submit all edits made on the record. Otherwise, continue on by selecting the appropriate tab located in the record header. Moving the record through the pipeline positions requires specific fields to be entered; for more information refer to the "How to Move from Deferred Back to" section below.

	How to Move from Deferred Back to
	Planned Pipeline Position
	Under the Record Details section enter the date into the Deferred Status Removed Date field and click the Submit button.
	Resolved Pipeline Position
	Under the Record Details section enter the date into the Deferred Status Removed Date field and click the Submit button.
	Dispositioned Pipeline Position
	Under the Record Details section enter the date into the Deferred Status Removed Date field and click the Submit button.
	The History tab displays all actions taken on the record, separated by role and action. Select the History tab to view previous actions on the record. The History tab updates on submit.
	History tab entries:
History Tab	 Name of User Conducting Action User Title User Email User Commercial Telephone User DSN Telephone Action Date Action Pipeline Position Report Number DUNS UEI Remarks Modifications

	CA-TAT Monitor - 2022/03/03 2:16:03 PM Name of User Conducting Action User Email Action Date 2022/03/03 2:16:03 PM Pipeline Position Resolved DoDAAC Remarks Monitor - 2022/03/03 2:16:03 PM	ouns 039134218 er submit the record by selecting the "Submit"	User Title DBA User Commercial Telephone Action assigned the audit. Report Number 1000001
	move back to any of the previous pages by selecting the tab; i which tab should be selected. Selecting the " Submit " button, successfully, displays a succe	refer to the records pipeline position located w	vithin the header for a reference on
	data entry. Submitting the document saves all edits. When the Refer to the Moving On sections for each pipeline tab for mor record is closed it will need to be reopened for any additional e Information provided on the Success screen:	e appropriate fields are filled out, the record is e information on the specific fields. The recor	progressed to the next pipeline position. In the dis editable prior to Closed , if the
Record Submit	Record IDPipeline Position		
	Record Edit Message The Record was successfully updated. Record ID Pipeline Position 1000005796 Assigned		
Closed	Once a record has been completed and all the necessary action	ons have been taken, the record must be clos	sed.

Closing a Record

To close a record, return to the **Forwarded pipeline** and indicate "**Yes**" in the **All CO Actions Completed?** Field and click the Submit button. The **Record Closed Date** will auto populate with the current date, and the record will **Close**.

Closed Records may be searched for and reopened within the next four years of the "**Record Closed Date**" value; otherwise, the record is moved to "**Archived**" and cannot be reopened.

Reopening a Record

For **AT-AT – Monitors**, **Regions/HQ Monitors**, and **Contracting Officers** looking to reopen a record, use the <u>search functionality</u> to find the closed record. Click the Record ID number hyperlink to open the record.



Click the **Reopen and Assign to Self** button and a pop-up confirmation displays with the message, "Are you sure you want to reopen this record"? Select "Confirm" to proceed with the process. The record will be **Reopened**, and the **Edit Record** screen displays. The record status will update to "**Reopened**".

Reclose a Record

To close a reopened record, return to the **Forwarded pipeline** and indicate "**Yes**" in the **All CO Actions Completed?** field and click the **Submit** button. The **Record Closed Date** will auto populate with the current date, and the record will reclose. Reclosing a record restarts the four-year **Archive** timer.

Four years after the **Record Closed Date** has passed the record will automatically be archived by the system and the pipeline position updated to **Archived** from **Closed**.

Archived

After being archived, the record is accessible to users as a "read-only" document and is no longer able to be reopened.

Additional Information

Print Record	The <u>Print Records</u> button allows the user to export a record in Excel or PDF format.
Record Header	 The Status field only displays for records that have a DCAA Audit Report Number. The Status reflects the age of the record and is auto calculated based on the scenarios outlined below. 1. The "Status" will reflect "OA" (Over Age) when: a. The "Target Resolution Date" has been missed (>-24:00 hours than today's 00:00 GMT); until the "Actual Resolution Date" is populated, OR b. The "Target Disposition Date" has been missed (>-24:00 hours than today's 00:00 GMT); until the "Disposition Date" is populated or the action hits the six months and one day mark. 2. The "Status" will reflect "OA 6" (Over Age Six Months) when the "Target Disposition Date" is missed by more than six months, until a. "Disposition Date" is populated, OR b. "Yes" is selected in the "All CO Actions Complete" data field. 3. The "Status" will reflect "OA 12" (Over Age Eighteen Months) when the "Target Disposition Date" is missed by more than twelve months, until a. "Disposition Date" is populated, OR b. "Yes" is selected in the "All CO Actions Complete" data field. 4. The "Status" will reflect "OA 18" (Over Age Eighteen Months) when the "Target Disposition Date" is missed by more than eighteen months, until a. "Disposition Date" is populated, OR b. "Yes" is selected in the "All CO Actions Complete" data field. 4. The "Status" will reflect "OA 18" (Over Age Eighteen Months) when the "Target Disposition Date" is missed by more than eighteen months, until a. "Disposition Date" is populated, OR b. "Yes" is selected in the "All CO Actions Complete" data field. 5. The "Status" will continue to track the "Target Disposition Date" is missed by more than eighteen months, until a. "Disposition Date" is populated, OR b. "Yes" is selected in the "All CO Actions Complete" data field. 5. The "Status" will continu

Dropdown Fields/Lists	 Reason Code 01 – Fact-Finding/Preparing Official Records 02 – Under Legal Review 03 – Under Management Review 04 – In Negotiations 05 – Issued a COFD 06 – Subject Action in Litigation/Investigation 07 – Segment Level Complete-Awaiting Flow Down Allocations 08 – Segment Level Complete-Flow Down Allocations in Litigation/Investigation 09 – Indirect rates complete – Awaiting Direct Cost Settlement 10 – Resource Constraints 11 - Other 					
	Status A record created manually or via the flat file upload the read-only "Status" field will be auto-populated on all standard Records and SubRecords. The "Status" values will be: "Less than 6 months", "6 to 12 months", "Over 12 months", "Closed", "Deferred Litigation", or "Deferred Investigation" (designation depends on the following statements).					
	Scenario 1:					
	The record is not in a "Deferred Investigation", "Deferred Litigation", or "Closed" pipeline position.					
	Then the read-only "Status" field will be auto-populated with an age category status and the age category status is calculated based on the "Report					
	Date" field ("Less than 6 months", "6 to 12 months", "Over 12 months") in comparison to the user's system date (current date). For example, Report Date is 09/1/2023 and today is 3/11/2024, the difference between the dates is 6 months and 11 days, so the status would					
Additional	show "6 to 12 months".					
Field						
Information	Scenario 2:					
	The record is in the Deferred pipeline position (designated by a date in the "Deferred Status Date" field, but not one in the "Deferred Status					
	Removed Date" field).					
	"Yes" is selected in the "In Litigation" field.					
	Then the read-only "Status" field will be auto-populated with "Deferred Litigation" status.					
	Scenario 3:					
	The record is in the Deferred pipeline position (designated by a date in the "Deferred Status Date" field, but not one in the "Deferred Status Removed Date" field).					
	"Yes" is selected in the "Criminal Investigation Involvement" field.					
	Then the read-only "Status" field will be auto-populated with "Deferred Investigation" status.					

Scenario 4:

"Record Closed Date" has been populated.

Then the read-only "Status" field will be auto-populated with "Closed" status.

DCAA Audit Report Number

The following 5-digit activity codes located in the "DCAA Audit Report Number" after the letter (Positions 10-14; ex. 12345678S*11010*123) CAS and DS activity codes: "19100," "19200," "19403," "19404," "19407," "19408," "19409," "19410," "19411," "19412," "19413," "19414," "19415," "19416," "19416," "19417," "19418," "19420," and "19500"

The field allows for two formats:

Format 1 (Old):

Characters 1-4 (numeric) - DCAA FAO Code (e.g., 6311) Characters 5-8 (numeric) - Year (e.g., 2023) Character 9 (letter) - DCAA Office Team Code (e.g., K) Characters 10-14 (numeric) - Activity Code (e.g., 19500) Characters 15-17 (numeric) - Sequence (e.g., 005) Characters 18-19 (S#) - Supplemental Audit Indicator (e.g., S1) Characters 18-21 or Characters 20-23 (D#) - SubRecord Indicator (e.g., D999)

NOTE: the DCAA Audit Report Number must meet this format; however, the Supplemental Audit Indicator (S#) and the SubRecord Indicator (D#) are not always necessary and are therefore optional when we run validation.

Format 2 (New):

Characters 1-4 (numeric) - Year (e.g., 2023) Characters 5-9 (numeric) - Activity Code (e.g., 19500) Characters 10-14 (numeric) - Sequence (e.g., 00005) Characters 15-16 (S#) - Supplemental Audit Indicator (e.g., S1) Characters 15-18 or Characters 17-20 (D#) - SubRecord Indicator (e.g., D999) NOTE: the DCAA Audit Report Number must meet this format; however, the Supplemental Audit Indicator (S#) and the SubRecord Indicator (D#) are not always necessary and are therefore optional when we run validation.

Memo Number

The field allows for two formats:

Format 1 (Old):

Characters 1-4 (numeric) - DCAA FAO Code (e.g., 6311) Characters 5-8 (numeric) - Year (e.g., 2023) Character 9 (letter) - DCAA Office Team Code (e.g., K) Characters 10-14 (numeric) - Activity Code (e.g., 19500) Characters 15-17 (numeric) - Sequence (e.g., 005)

Format 2 (New):

Characters 1-4 (numeric) - Year (e.g., 2023) Characters 5-9 (numeric) - Activity Code (e.g., 19500) Characters 10-14 (numeric) - Sequence (e.g., 00005)

Target Resolution Date

When 'Type of CAS' has "CAS Standard", or "Noncompliance" selected then the Target Resolution Date will auto-calculate on record creation 15 calendar days from the date entered into the "Date Report Received" field.

OR

When Type of CAS has "Initial DS", "Revised DS", or "Cost Impact" selected then the Target Resolution Date will auto-calculate on record creation six months from the date entered into the "Date Report Received" data field.

Target Disposition Date

The Target Disposition Date will auto-calculate on record creation 12 months from the date entered in the "Date Report Received" field.