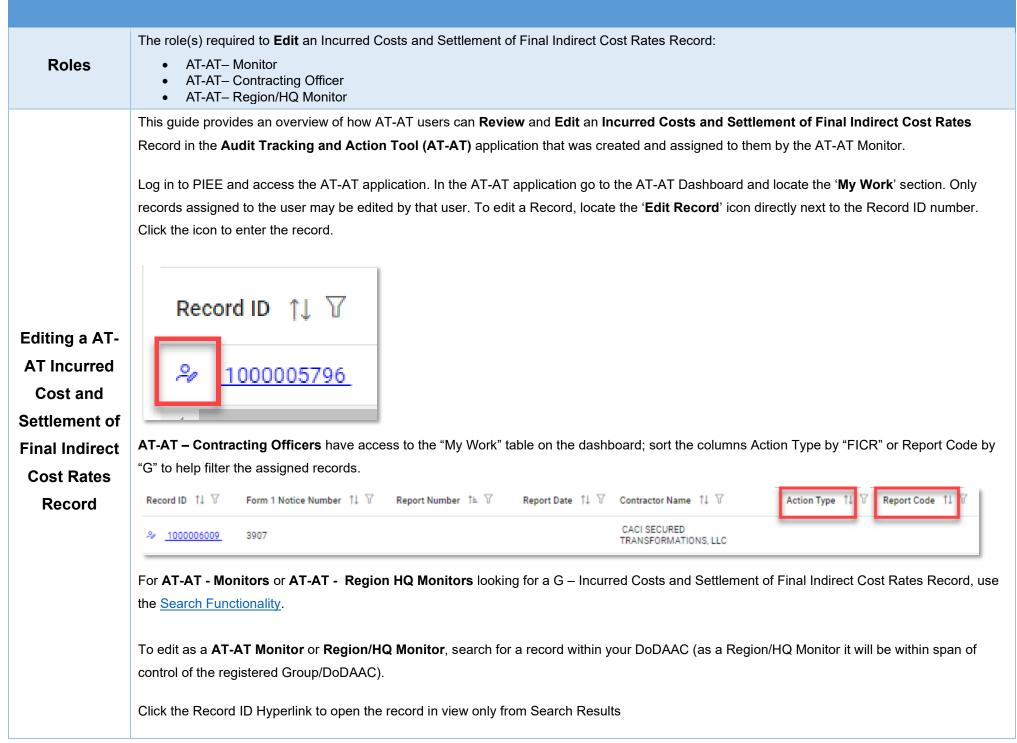
Data Entry – Incurred Costs and Settlement of Final indirect Cost Rates Reference Guide AT-AT Module My Work Homepage AT-AT Edit Record **Table of Contents** Roles Editing a AT-AT Incurred Cost and Settlement of Final Indirect Cost Rates Record1 Record Information: 2 Planned Tab2 Editing the Assigned Contractor

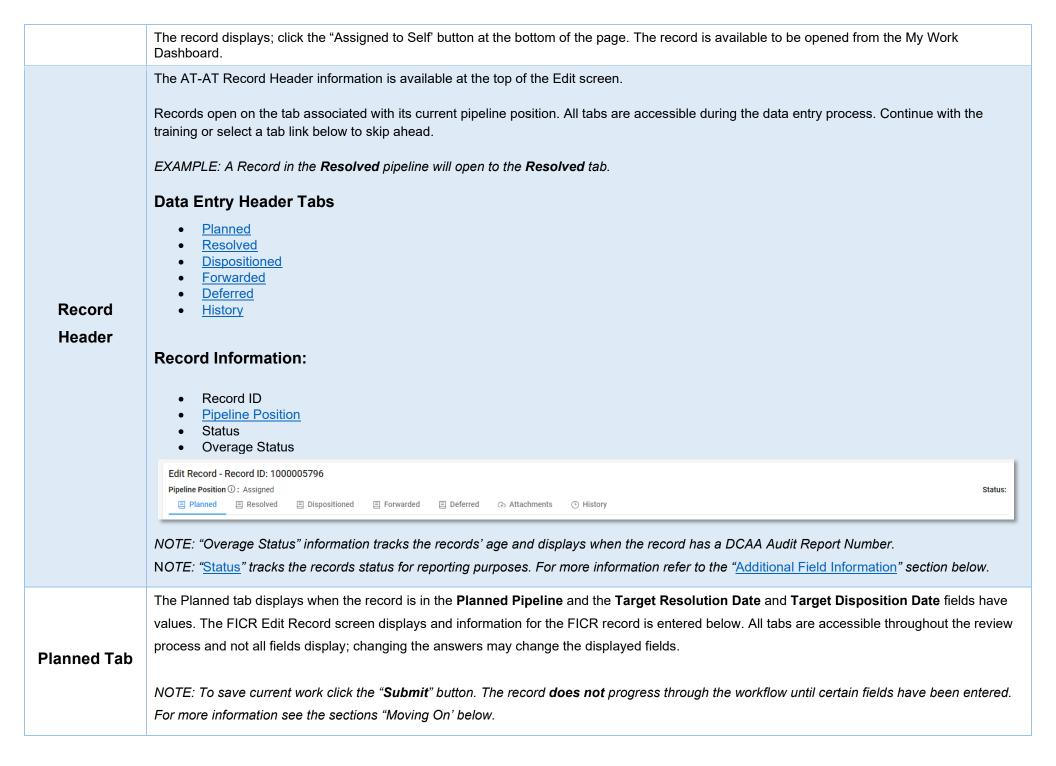
D	ata Entry Fields	4
	Section Name: Record Type	4
	Section Name: Record Issuer Point of Contact Information	4
	Section Name: Record Details	4
	Section Name: Record Specifications	5
	Section Name: FICR Fields	5

Section Name: Management Review and Concurrence Fields	
Section Name: Legal Review Fields	6
Other Record Details	6
Section Name: Board of Review Fields	6
Section Name: Actual Resolution Fields	6
Section Name: Tolling Agreement Fields	7
Section Name: Record to Contracting Officer	7
Moving On	7
How to Move from Planned to	7
Resolved Pipeline Position	7
Back to Assigned Pipeline Position	8
Deferred Pipeline Position	
FICR Record Details Tab	8
Section Name: FICR Record Details	
Section Name: Indirect Cost Rate Fields	8
Moving On	9
Resolved Tab	9
Other Record Details	9
Section Name: Negotiation Fields	9
Section Name: Legal Review Fields	
Section Name: Board of Review Fields	
Section Name: Decision/Determination Document Fields	
Section Name: Disposition Document Fields	
Section Name: Management Review and Concurrence Fields	
Section Name: Record Details	
Section Name: Actual Disposition Fields	

How to Move from Resolved to	
	11
Dispositioned Pipeline Position	
Back to Planned Pipeline Position	11
Deferred Pipeline Position	12
Dispositioned	12
Section Name: Record Details	12
Section Name: Reopen Details	12
Email Notification to DCAA	12
Moving On	13
How to Move from Dispositioned to	14
Forwarded Pipeline Position	14
Back to Resolved Pipeline Position	14
Deferred Pipeline Position	14
Forwarded	14
Section Name: Record Details	14
Moving On	15
How to Move from Forwarded to	15
Closed Pipeline Position	15
Back to Disposition Pipeline Position	15
Deferred	15
Section Name: Record Details	15
Moving On	16
How to Move from Deferred Back to	16
Planned Pipeline Position	16
Resolved Pipeline Position	16

Dispositioned Pipeline Position	
Sub-Record Details	
Section Name: SubRecord Details	
Section Name: Record ID	
Section Name: Contracting Officer Details	
Section Name: Contract Details	
History	
History tab entries:	
Record Submit	
Information provided on the Success screen:	
Closed	
Closing a Record	
Reopening a Record	
Reclose a Record	
Archived	
Additional Information	20
Print Record	
Record Header	
Overage for FICR Settlement	21
Number of Months Overage for FICR Settlement	21
Number of Days Overage for FICR Settlement	21
Dropdown Fields/Lists	21
Additional Field Information	21





Record Return

If a Record requires changes from the AT-AT - Monitor, return it by moving it back to the **Assigned** pipeline position.

To return the record, under the **Record Details** section remove the date(s) from the **Target Resolution Date**, **Target Disposition Date**, and **Actual Resolution Date** fields if entered and click the Submit button.

NOTE: A user may need to search for another record to assist with data entry

Section Name: Contractor Profile

- Contractor Name
- CAGE Code
- DUNS
- UEI
- City
- State
- Cognizant CMO DoDAAC
- Cognizant CMO

Buttons:

• Edit Contractor

Editing the Assigned Contractor

Review the information for the currently assigned Contractor and update, if necessary.

Sub-Pop-up Page Name: Record Edit - Contractor Search

Enter Contractor Search Criteria

- Contractor Name (parameters: Contain / Equals To / Starts With)
- Contractor Cage (parameters: Contain / Equals To / Starts With)

Search Results

Sub-Pop-up Page Name: Record Edit – Select Contractor

Table Name: Choose a Contractor from Search Results

- Contractor Name
- CAGE
- DUNS
- UEI
- Cognizant CMO DoDAAC
- Cognizant CMO

Buttons:

- Back
- X (Close)

Click the **Contractor Name** hyperlink to choose a new contractor.

Data Entry Fields

Section Name: Record Type

- Agency/Organization Issuing Report * (options: DCAA / DCMA / Host Nation / Third Party / Other)
- Report Type * (options: Audit / Report / Memo / DCMA Other / Other)
- Report Code * (options: Select / B Business Systems / C Claims and Equitable Adjustments / D Post Award / E CAS and DS / F Operation Audits and Operation Audit Follow-Up / G – Incurred Costs and Settlement of Final Indirect Cost Rates / H – Pre-Award Contract / I – Other / J – Terminations / K – Earned VM System) (Users must select Report Code "G" for a FICR Record)
- Status (Field displays if "DCAA Audit Report Number" is populated)
- Report Number * (Field displays if 'Agency/Organization Issuing Report' is not "DCAA" or "Third-Party"))
- DCAA Audit Report Number * (Field displays when "DCAA" or "Third Party" is selected in the Agency/Organization Issuing Report" field)
- <u>Memo Number</u> * (Field displays when "Memo" is selected in the 'Report Type' field)
- Report Class * (options: Reportable / Non-Reportable) (Field displays when "DCAA" or "Third Party" is selected in the 'Agency/Organization Issuing Report' field and Report Type "Audit" is selected in the 'Report Type' Field)

Section Name: Record Issuer Point of Contact Information

- Issuer First Name *
- Issuer Last Name *
- Issuer Email *
- Issuer Address *
- Issuer Phone *
- DCAA FAO code * (Field displays when "DCAA" or "Third Party" is the selected Organization in the 'Agency/Organization Issuing Report' field)

Section Name: Record Details

• Action/Report Title

- Report Date *
- Original Audit Report Date (Field displays if 'DCAA Audit Report Number' has an "S#" at the end indicating it's a supplemental audit)
- Date Report Received *
- Audit Opinion * (options: Qualified / Unqualified / Disclaimed / Adverse / Not Applicable / Acceptable / Not Acceptable / Other) (Field displays when "DCAA" or "Third Party" is selected in the 'Agency/Organization Issuing Report' field) (Audit Opinion options vary depending on the Report Code selected)
- Action Type * (options: CAS / CBS / FICR / SubRecord / Form 1 / Terminations / Other (i.e. Defective Pricing, External Restructuring, etc.)) (Action Type selected must be "FICR" for a FICR record)
- Questioned Costs? * (options: Yes / No)

Fields display when "Yes" is selected in the 'Questioned Costs?' field

- Total Questioned Costs *
- Updated Total Questioned Costs
- Questioned Costs Subject to Penalty? * (options: Yes / No)

(Field displays when "Yes" is selected in the 'Questioned Costs Subject to Penalty' field

- Questioned Costs Subject to Penalty Amount *
- Qualifications * (options: Yes / No)
- Contract Number Associated with This Record? (options: Yes / No / Not Applicable)
- Reason Code
- <u>Target Resolution Date</u> (Fields display when a date is entered in the 'Report Date' field)
- Revised Target Resolution Date * (Field displays when a past or present date is entered in the 'Target Resolution Date' field AND 'Actual Resolution Date' does not have a value)
- Target Disposition Date
- <u>Revised Target Disposition Date</u> * (Field displays when a past date is entered in the 'Target Disposition Date' field AND Actual Disposition Date has no value)

Section Name: Record Specifications

(Fields display when "Yes" is selected in the 'Contract Number Associated with This Record?' field

- Contract Number Type * (options: DoD Contract (FAR) / Other Agreement)
- Contract Number *
- Delivery Order
- Form 1 Notice Issued? * (options: Yes / No) (Field displays when "Yes" is selected in the 'Form 1 Notice Issued?' field)
 - Form 1 Notice Number *

Section Name: FICR Fields

- <u>Amount of Questioned Direct Costs</u> *
 (Fields display when an amount greater than 0 is entered in the 'Amount of Questioned Direct Costs' field)
 - Is the Assigned CO Responsible for Settling All Questioned Direct Costs? * (options: Yes / No)
 - ACO/PCO Notification of Direct Costs Date *
- <u>Amount of Questioned Indirect Costs</u> *
- FICR SOL Date *
- FICR Priority Level (Answer is auto populated based off the 'FICR SOL Date' entered)

- Did Contractor Fail to Submit FICR Proposal? (options: Yes / No) (Field displays when "Yes" is selected in the 'Did Contractor Fail to Submit FICR Proposal' field)
 - Is Contractor Open to Negotiations? (options: Yes / No)
- ACO or Audit Determined Rates * (options: ACO Determined Rates / Audit Determined Rates) (Field displays when "Audit Determined Rates" is selected in the 'ACO or Audit Determined Rates' field)
 - o Audit Determined Rate Date

Section Name: Management Review and Concurrence Fields

- Management Review and Concurrence of Resolution and Disposition Documents Required? (Auto populates and read-only "Yes")
- Date Resolution Documents Submitted for Management Review and Concurrence *
- Date Resolution Management Review and Concurrence Completed *

Section Name: Legal Review Fields

- Legal Review of Resolution Documents Resolution Documents * (options: Yes / No) (Fields display when "Yes" is selected in the 'Legal Review of Resolution Documents Required/Requested' field)
 - Resolution Documents Submitted for Legal Review Date *
 - Date Legal Review of Resolution Documents Completed *

Other Record Details

Section Name: Board of Review Fields

- Board of Review Required/Requested (options: Yes / No / Not Applicable) (Field displays when "Yes" is selected in the 'Board of Review Required/Requested' field)
 - Board of Review Request Date
 - Board of Review Held? (options: Yes / No / Not Applicable)
 - (Fields display when "Yes" is selected in the 'Board of Review Held' field)
 - Board of Review Date
 - (Fields display when "No" is selected in the 'Board of Review Held' field)
 - Board of Review Waiver (options: Yes / No / Not Applicable)
 - (Field displays when "Yes" in the 'Board of Review Waiver' field)
 - Board of Review Waiver Date

Section Name: Actual Resolution Fields

• Actual Resolution Date

Section Name: Tolling Agreement Fields

- Tolling Agreement in Place * (options: Yes / No) (Field displays when "Yes" is selected in the 'Tolling Agreement in Place' field)
 - Tolling Agreement Expiration Date *
- Unresolved Costs * (options: Yes / No) (Field displays when "Yes" is selected in the 'Unresolved Costs' field)
 - Amount of Unresolved Costs *

Section Name: Record to Contracting Officer

(Section is auto populated and is not editable)

- Assignment Comments
- Contracting Officer Name
- Contracting Officer Email
- Contracting Officer Phone
- Contracting Officer DoDAAC
- Cognizant DCMA/Other Contracting Office
- Assigner Email
- Assigner Name

Remarks

• Remarks (One field across all tabs)

Moving On

Click the **Submit** button to save/submit all edits made on the record. Otherwise, continue on by selecting the appropriate tab located in the record header. Moving the record through the pipeline positions requires specific fields to be entered; for more information refer to the "**How to Move from Planned to**" section below.

How to Move from Planned to

Resolved Pipeline Position

Under the Tolling Agreement Fields section enter the date into the Actual Resolution Date field and click the Submit button.

	Back to Assigned Pipeline Position Under the Record Details section remove the date(s) from the Target Resolution Date, Target Disposition Date, and Actual Resolution Date fields if entered and click the Submit button.
	Deferred Pipeline Position Under the Record Details section in the Deferred tab enter the response into the In Litigation/Criminal Investigation Involvement field and click the Submit button.
	The FICR Record Details Tab displays and information for the FICR record is entered below. All tabs are accessible throughout the review process and not all fields display; changing the answers may change the displayed fields.
	NOTE: To save current work click the " Submit " button. The record does not progress through the workflow until certain fields have been entered. For more information see the sections "Moving On' below.
FICR Record Details Tab	 Section Name: FICR Record Details Contractor Fiscal Year End Date * Contractor Type * (options: Major / Non-Major) Section Name: Indirect Cost Rate Fields Final Indirect Cost Rates Proposal Due Date (Answer is auto populated with a date that is 6 months from the date entered in the 'Contractor Fiscal Year End Date' (using the last date of the month)) Date of Contractor's Initial Final Indirect Cost Rates Proposal Submission (Field displays when a date is entered in the 'Contractor Fiscal Year End Date' field) Initial Final Indirect Cost Rates Proposal Received Date (Field displays when a date is entered in the 'Initial Final Indirect Cost Rates Proposal Received Date' field) Date FICRP Adequacy Review Started * (Field displays when a date is entered in the 'Date FICRP Adequacy Review Started' field) Result of FICRP Adequacy Review (options: Adequate / Inadequate) * (Field displays when a date is entered in the 'Result of FICRP Adequacy Review' field) Date of FICRP Adequacy Determination * (Field displays when a date is entered in the 'Date of FICRP Adequacy Determination' field)
	Date Audit Request Submitted

- (Field displays when a date is entered in the 'Date of FICRP Adequacy Determination' field)
- Date Contractor Notified of Inadequacies *

	Field displays when a date is entered in the 'Date Contractor Notified of Inadequacies' field
	 Date of Revised FICRP Submission (Field displays when a date is entered in the 'Date of Revised FICRP Submission' field)
	 Audited Amount * Total Government Share of FICR Proposal *
	Moving On
	Click the Submit button to save/submit all edits made on the record. Otherwise, continue on by selecting the appropriate tab located in the record header. Moving the record through the pipeline positions requires specific fields to be entered; for more information refer to the " How to Move from Planned to " section below.
	The Resolved tab displays when the record is in the Resolved Pipeline and the Actual Resolution Date field has a value. The FICR Edit Record screen displays and information for the FICR record is entered below. All tabs are accessible throughout the review process and not all fields display; changing the answers may change the displayed fields.
	NOTE: To save current work, click the " Submit " button. The record does not progress through the workflow until certain fields have been entered. For more information see the section "Moving On" below.
	Other Record Details
Resolved Tab	Section Name: Negotiation Fields
	 Negotiation Held? * (options: Yes / No / Not Applicable) (Fields display when "Yes" is selected in the 'Negotiation Held? field) Negotiation Commenced Date * Negotiation Completed Date * Total Questioned Costs Sustained Total Questioned Costs Sustained Category (options: Questioned Costs Sustained / Potential Costs Avoidance Sustained / Recommended Price Adjustment Sustained) Percentage of Questioned Costs Sustained (Answer is auto populated based on the calculated of 'Total Questioned Costs Sustained' divided by 'Total Questioned Costs') Corporate/IHO FlowDown Costs? * (options: Yes / No)

Section Name: Legal Review Fields

- Legal Review Required for Disposition Documents (options: Yes / No)
- Disposition Documents Submitted for Legal Review Date
- Date Legal Review of Disposition Documents Completed

Section Name: Board of Review Fields

- Board of Review Required/Requested (options: Yes / No / Not Applicable)
 - (Field displays when "Yes" is selected in the 'Board of Review Required/Requested' field)
 - Board of Review Request Date
 - o Board of Review Held? (options: Yes / No / Not Applicable)
 - (Fields display when "Yes" is selected in the 'Board of Review Held' field)
 - Board of Review Date
 - (Fields display when "No" is selected in the 'Board of Review Held' field)
 - Board of Review Waiver (options: Yes / No / Not Applicable) (Field displays when "Yes" in the 'Board of Review Waiver' field)
 - Board of Review Waiver Date

• CO Reached an Agreement * (options: Yes / No / Not Applicable)

- (Field displays when "No" is selected in the 'CO Reached an Agreement' field)
- CO Issued Demand for Payment * (options: Yes / No) (Field displays when "Yes" is selected in the 'CO Issued Demand for Payment' field)
 Demand for Payment Letter Amount *
- (Field displays when "Yes" is selected in the 'CO Reached an Agreement' field)
- Date Settlement Agreement Signed *

Section Name: Decision/Determination Document Fields

- Date Decision/Determination Documents Submitted for Legal Review *
- Date legal Review of Decision/Determination Documents Completed *
- Date Decision/Determination Documents Submitted for Management Review and Concurrence *
- Date Management Review and Concurrence of Decision/Determination Documents Completed *

Section Name: Disposition Document Fields

- Legal Review Required for Disposition Documents (options: Yes / No) (Fields display when "Yes" is selected in the 'Legal Review Required for Disposition Documents' field)
 - Disposition Documents Submitted for Legal Review Date
 - o Date Legal Review of Disposition Documents Completed

Section Name: Management Review and Concurrence Fields

• Date Disposition Documents Submitted for Management Review and Concurrence

• Date Disposition Management Review and Concurrence Completed

Section Name: Record Details

- All Questioned Direct Costs Settled? * (options: Yes / No)
- Is Interest Applicable (options: Yes / No / Not Applicable) (Field displays when "Yes" is selected in the 'Is Interest Applicable' field)
 Interest

Section Name: Actual Disposition Fields

(Field displays when a past or present date is entered in the 'Actual Resolution Date' field)

• Actual Disposition Date

Remarks

• Remarks (One field across all tabs)

Moving On

Click the **Submit** button to save/submit all edits made on the record. Otherwise, continue on by selecting the appropriate tab located in the record header. Moving the record through the pipeline positions requires specific fields to be entered; for more information refer to the **"How to Move from Resolved to"** section below.

How to Move from Resolved to

Dispositioned Pipeline Position

Under the **Disposition Document Fields** section enter the date into the **Disposition Date** field and click the **Submit** button.

Back to Planned Pipeline Position

Under the Tolling Agreement Fields section remove the date from the Actual Resolution Date field and click the Submit button.

	Deferred Pipeline Position		
	Under the Record Details section in the Deferred tab enter the response into the In Litigation/Criminal Investigation Involvement field and click the Submit button.		
	The Dispositioned tab displays when the record is in the Dispositioned Pipeline and the Disposition Date field has values. The FICR Edit Record screen displays and information for the FICR record is entered below All tabs are accessible throughout the review process and not all fields display; changing the answers may change the displayed fields.		
	NOTE: To save current work click the " Submit " button. The record does not progress through the workflow until certain fields have been entered. For more information see the sections "Moving On' below.		
	Section Name: Record Details		
	(Field displays when "No" is selected in the 'CO Reached an Agreement' field)		
	 Date COFD Issued to Contractor Demand for Payment Letter Amount Number of Months Overage for FICR Settlement (Answer is auto populated based on the date entered in the 'Contractor Fiscal Year End Date' field) Number of Days Overage for FICR Settlement (Answer is auto populated based on the date entered in the 'Contractor Fiscal Year End Date' field) (Field displays when a date is entered in the 'Disposition Date' field) 		
Dispositioned	 Document Forward Date 		
	Section Name: Reopen Details		
	(Section displays when the record is reopened)		
	 Record Reopened Due to Appeal (options: Yes / No) (Field displays when "Yes" is selected in the 'Record Reopened Due to Appeal' field) Appealed Amount Recovered/Sustained (Field displays when "No" is selected in the 'Record Reopened Due to Appeal' field) Other Reason Record Reopened * 		
	Remarks		
	Remarks (One field across all tabs)		
	Email Notification to DCAA		
	If "DCAA" or "Third Party" is selected in the Agency/Organization Issuing Report field and the Document Forward Date is entered, then an email must be sent to DCAA. After clicking "Submit" a "Send Email to DCAA" link appears on the success page.		



Click the link and an email will auto populate addressed to the appropriate DCAA contact, which is based on the DCAA FAO Code entered. The email alerts the contact that the record has been dispositioned and will include the DCAA Audit Report Number and Record ID in the subject line and the Dispositioned Date, Document Forward Date, Total Questioned Costs, and Total Questioned Costs Sustained in the body.

\triangleright	То	dcaa-fao6061@dcaa.mil		
Send	Cc			
	Subject	Document Forwarded - DCAA Audit Report Number 12345678A12345678 (Record ID 1000005796)		
Record has been dispositioned. The following documents are attached to this email:				

Disposition Date: 2022/08/15 Document Forwarded Date: 2022/08/30 Total Questioned Costs Amount: \$10000 Total Questioned Costs Sustained Amount: \$888

Moving On

Click the **Submit** button to save/submit all edits made on the record. Otherwise, continue on by selecting the appropriate tab located in the record header. Moving the record through the pipeline positions requires specific fields to be entered; for more information refer to the **"How to Move from Dispositioned to"** section below.

	How to Move from Dispositioned to
	Forwarded Pipeline Position
	Under the Record Details section enter the date into the Document Forward Date field and click the Submit button.
	Back to Resolved Pipeline Position
	Under the Disposition Document Fields section remove the date from the Disposition Date field and click the Submit button.
	Deferred Pipeline Position
	Under the Record Details section in the Deferred tab enter the response into the In Litigation/Criminal Investigation Involvement field and click the Submit button.
	The Forwarded tab displays when the record is in the Forwarded Pipeline and the Document Forward Date field has a value. The FICR Edit
	Record screen displays and information for the FICR record is entered below. All tabs are accessible throughout the review process and not all fields display; changing the answers may change the displayed fields.
	NOTE: To save current work click the "Submit" button. The record does not progress through the workflow until certain fields have been entered.
	For more information see the sections "Moving On' below.
Forwarded	Section Name: Record Details
	Method of Document Transmittal (options: Email / Fax / Automatically sent by System)
	 All CO Actions Completed (Fields display when "Yes" is selected in the 'All CO Actions Completed' field)
	 Action Completed Date (Answer is auto populated with today's date)
	 Record Closed Date (Answer is auto populated with today's date)
	Remarks
	• Remarks (One field across all tabs)

Moving On

Click the **Submit** button to save/submit all edits made on the record. Otherwise, continue on by selecting the appropriate tab located in the record header. Moving the record through the pipeline positions requires specific fields to be entered; for more information refer to the **"How to Move from Forwarded to"** section below.

How to Move from Forwarded to

Closed Pipeline Position

Under the **Record Fields** section enter "Yes" into the **All CO Actions Completed**? field and click the **Submit** button.

Back to Disposition Pipeline Position

Under the Record Details section remove the date from the Document Forward Date field and click the Submit button.

The Deferred tab displays when the record is in the **Deferred Pipeline** and the **In Litigation/Criminal Investigation Involvement** field has a value. The FICR Edit Record screen displays and information for the FICR record is entered below. All tabs are accessible throughout the review process and not all fields display; changing the answers may change the displayed fields.

NOTE: To save current work click the "**Submit**" button. The record **does not** progress through the workflow until certain fields have been entered. For more information see the sections "Moving On' below.

Section Name: Record Details

Deferred

- In Litigation * (options: Yes / No) (Field displays when "Yes" is selected in the 'In Litigation' field)

 Docket Number * (Field displays when "Yes" is selected in the 'In Litigation' or 'Criminal Investigation Involvement' field)
 Deferred Status Date * (Field displays when a date is entered in the 'Deferred Status Date' field)
 - Deferred Status Removed Date
- Criminal Investigation Involvement * (options: Yes / No)

Remarks

• Remarks (One field across all tabs)

Moving On

Click the **Submit** button to save/submit all edits made on the record. Otherwise, continue on by selecting the appropriate tab located in the record header. Moving the record through the pipeline positions requires specific fields to be entered; for more information refer to the **"How to Move from Deferred Back to"** section below.

How to Move from Deferred Back to

Planned Pipeline Position

Under the **Record Details** section enter the date into the **Deferred Status Removed Date** field and click the **Submit** button.

Resolved Pipeline Position

Under the **Record Details** section enter the date into the **Deferred Status Removed Date** field and click the **Submit** button.

Dispositioned Pipeline Position

Details

Under the **Record Details** section enter the date into the **Deferred Status Removed Date** field and click the **Submit** button.

The Sub-Record Details screen displays and information for the FICR record is entered below. All tabs are accessible throughout the review process and not all fields display; changing the answers may change the displayed fields.

Sub-Record When a FICR Record has Questioned Direct Costs that are not being settled by the assigned CO, then a SubRecord Contract is made.

NOTE: To save current work click the "**Submit**" button. The record **does not** progress through the workflow until certain fields have been entered. For more information see the sections "Moving On" below.

Section Name: SubRecord Details

Section Name: Record ID

- DCAA Audit Report Number
- Questioned Direct Cost Amount (\$)
- Record Status

Section Name: Contracting Officer Details

- Contracting Officer Name
- Contracting Officer Email
- Contracting Officer Agency

Section Name: Contract Details

- Contract Number Type
- Contract Number
- Delivery Order
- Contract Questioned Direct Cost Amount (\$)

The History tab displays all actions taken on the record, separated by role and action. Select the History tab to view previous actions on the record.

The History tab updates on submit.

History tab entries:

- Name of User Conducting Action
- User Title
- User Email
- User Commercial Telephone
- User DSN Telephone
- Action Date
- Action

History

- Pipeline Position
- Report Number
- DUNS
- UEI
- Remarks
- Modifications

	CA-TAT Monitor - 2022/03/03 2:16:03 PM				
	Name of User Conducting Action			User Title	
				DBA	
	User Email			User Commercial Telephone	
				1000000000	
	Action Date			Action	
	2022/03/03 2:16:03 PM			assigned the audit.	
	Pipeline Position			Report Number	
	Resolved			1000001	
	DoDAAC		DUNS		
			039134218		
	Remarks				
	Once the user is finished within the Hist	tory tab, they may either sub	mit the record by selecting the	"Submit" button at the bottom of the pa	ge or
	move back to any of the previous pages	s by selecting the tab: refer to	the records pipeline position	located within the header for a reference	e on
	which tab should be selected.				
Record Submit	Selecting the "Submit" button, success data entry. Submitting the document sa Refer to the Moving On sections for ear record is closed it will need to be reoper Information provided on the Su • Record ID • Pipeline Position Record Edit Message The Record was successfully updated. Record ID 1000005796	ves all edits. When the appro the pipeline tab for more infor ned for any additional edits to	opriate fields are filled out, the rmation on the specific fields. T	record is progressed to the next pipelin The record is editable prior to Closed , if	e position.
Closed	Once a record has been completed and	I all the necessary actions ha	ave been taken, the record mus	st be closed.	

Closing a Record

To close a record, return to the **Forwarded pipeline** and indicate "**Yes**" in the **All CO Actions Completed?** Field and click the Submit button. The **Record Closed Date** will auto populate with the current date, and the record will **Close**.

Closed Records may be searched for and reopened within the next four years of the "**Record Closed Date**" value; otherwise, the record is moved to "**Archived**" and cannot be reopened.

Reopening a Record

For **AT-AT – Monitors**, **Regions/HQ Monitors**, and **Contracting Officers** looking to reopen a record, use the <u>search functionality</u> to find the closed record. Click the Record ID number hyperlink to open the record.



Click the **Reopen and Assign to Self** button and a pop-up confirmation displays with the message, "Are you sure you want to reopen this record"? Select "Confirm" to proceed with the process. The record will be **Reopened**, and the **Edit Record** screen displays. The record status will update to "**Reopened**".

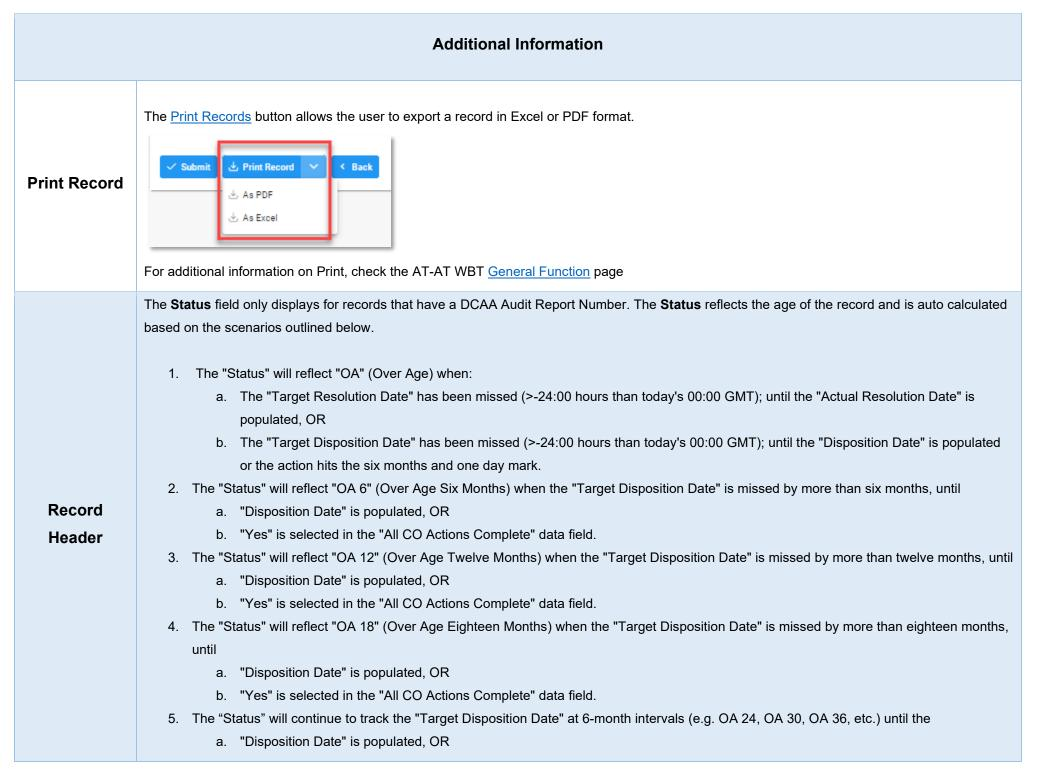
Reclose a Record

To close a reopened record, return to the **Forwarded pipeline** and indicate "**Yes**" in the **All CO Actions Completed?** field and click the **Submit** button. The **Record Closed Date** will auto populate with the current date, and the record will reclose. Reclosing a record restarts the four-year **Archive** timer.

Four years after the <u>Record Closed Date</u> has passed the record will automatically be archived by the system and the pipeline position updated to **Archived** from **Forwarded**.

Archived

After being archived, the record is accessible to users as a "read-only" document and is no longer able to be reopened.



	b. "Yes" is selected in the "All CO Actions Complete" data field.
	Number of Months Overage for FICR Settlement
Overage for	 The calculations will be based on "Contractor Type" as follows: "Major"- calculation begins after the 27th month from the date entered in the "Contractor Fiscal Year End Date" field. "Non-Major" – calculation begins after the 36th month from the date entered in the "contractor Fiscal Year End Date" field. If the FICR Settlement is not over, this field will auto-populate with zero (0).
FICR	Number of Days Overage for FICR Settlement
Settlement	 The calculations will be based on "Contractor Type" as follows: "Major"- calculation begins after the 27th month + 1 calendar day from the date entered in the "Contractor Fiscal Year End Date" field. "Non-Major" – calculation begins after the 36th month + 1 calendar day from the date entered in the "Contractor Fiscal Year End Date" field. If the FICR Settlement is not over, this field will auto-populate with zero (0).
Dropdown Fields/Lists	 Reason Code 01 – Fact-Finding/Preparing Official Records 02 – Under Legal Review 03 – Under Management Review 04 – In Negotiations 05 – Issued a COFD 06 – Subject Action in Litigation/Investigation 07 – Segment Level Complete-Awaiting Flow Down Allocations 08 – Segment Level Complete-Flow Down Allocations in Litigation/Investigation 09 – Indirect rates complete – Awaiting Direct Cost Settlement 10 – Resource Constraints 11 – Other
Additional Field Information	Status A record created manually or via the flat file upload the read-only "Status" field will be auto-populated on all standard Records and SubRecords. The "Status" values will be: "Less than 6 months", "6 to 12 months", "Over 12 months", "Closed", "Deferred Litigation", or "Deferred Investigation" (designation depends on the following statements).

Scenario 1:

The record is not in a "Deferred Investigation", "Deferred Litigation", or "Closed" pipeline position.

Then the read-only "Status" field will be auto-populated with an age category status and the age category status is calculated based on the "Report Date" field ("Less than 6 months", "6 to 12 months", "Over 12 months") in comparison to the user's system date (current date). For example, Report Date is 09/1/2023 and today is 3/11/2024, the difference between the dates is 6 months and 11 days, so the status would show "6 to 12 months".

Scenario 2:

The record is in the Deferred pipeline position (designated by a date in the "Deferred Status Date" field, but not one in the "Deferred Status Removed Date" field).

"Yes" is selected in the "In Litigation" field.

Then the read-only "Status" field will be auto-populated with "Deferred Litigation" status.

Scenario 3:

The record is in the Deferred pipeline position (designated by a date in the "Deferred Status Date" field, but not one in the "Deferred Status Removed Date" field).

"Yes" is selected in the "Criminal Investigation Involvement" field.

Then the read-only "Status" field will be auto-populated with "Deferred Investigation" status.

Scenario 4:

"Record Closed Date" has been populated.

Then the read-only "Status" field will be auto-populated with "Closed" status.

DCAA Audit Report Number

The following 5-digit activity codes located in the "DCAA Audit Report Number" after the letter (Positions 10-14; ex. 12345678S*11010*123) CAS and DS activity codes: "19100," "19200," "19403," "19404," "19407," "19408," "19409," "19410," "19411," "19412," "19413," "19414," "19415," "19416," "19416," "19417," "19418," "19420," and "19500"

The field allows for two formats:

Format 1 (Old):

Characters 1-4 (numeric) - DCAA FAO Code (e.g., 6311) Characters 5-8 (numeric) - Year (e.g., 2023) Character 9 (letter) - DCAA Office Team Code (e.g., K) Characters 10-14 (numeric) - Activity Code (e.g., 19500) Characters 15-17 (numeric) - Sequence (e.g., 005) Characters 18-19 (S#) - Supplemental Audit Indicator (e.g., S1) Characters 18-21 or Characters 20-23 (D#) - SubRecord Indicator (e.g., D999)

NOTE: the DCAA Audit Report Number must meet this format; however, the Supplemental Audit Indicator (S#) and the SubRecord Indicator (D#) are not always necessary and are therefore optional when we run validation.

Format 2 (New):

Characters 1-4 (numeric) - Year (e.g., 2023) Characters 5-9 (numeric) - Activity Code (e.g., 19500) Characters 10-14 (numeric) - Sequence (e.g., 00005) Characters 15-16 (S#) - Supplemental Audit Indicator (e.g., S1) Characters 15-18 or Characters 17-20 (D#) - SubRecord Indicator (e.g., D999)

NOTE: the DCAA Audit Report Number must meet this format; however, the Supplemental Audit Indicator (S#) and the SubRecord Indicator (D#) are not always necessary and are therefore optional when we run validation.

Memo Number

The field allows for two formats:

Format 1 (Old):

Characters 1-4 (numeric) - DCAA FAO Code (e.g., 6311) Characters 5-8 (numeric) - Year (e.g., 2023) Character 9 (letter) - DCAA Office Team Code (e.g., K) Characters 10-14 (numeric) - Activity Code (e.g., 19500) Characters 15-17 (numeric) - Sequence (e.g., 005)

Format 2 (New):

Characters 1-4 (numeric) - Year (e.g., 2023) Characters 5-9 (numeric) - Activity Code (e.g., 19500) Characters 10-14 (numeric) - Sequence (e.g., 00005)

Target Resolution Date

When 'Type of CAS' has "CAS Standard", or "Noncompliance" selected then the Target Resolution Date will auto-calculate on record creation 15 calendar days from the date entered into the "Date Report Received" field.

OR

When Type of CAS has "Initial DS", "Revised DS", or "Cost Impact" selected then the Target Resolution Date will auto-calculate on record creation six months from the date entered into the "Date Report Received" data field.

Target Disposition Date

The Target Disposition Date will auto-calculate on record creation 12 months from the date entered in the "Date Report Received" field.

Amount of Questioned Direct Costs

An amount entered in the "Amount of Questioned Direct Costs" the system validates that the amount entered equals the amount entered in "Total Questioned Costs" or "Updated Total Questioned Costs".

NOTE: If Updated Total Questioned Costs is entered, do not validate against Total Questioned Costs field

Amount of Questioned Indirect Costs

An amount entered in the "Amount of Questioned Indirect Costs" the system validates that the amount entered equals the amount entered in "Total Questioned Costs" or "Updated Total Questioned Costs".

NOTE: If Updated Total Questioned Costs is entered, do not validate against Total Questioned Costs field

Amount of Questioned Direct Costs and Amount of Questioned Indirect Costs

An amount in both the "Amount of Questioned Direct Costs" and "Amount of Questioned Indirect Costs" the system validates that the total of the amounts entered for both "Amount of Questioned Direct Costs" and "Amount of Questioned Indirect Costs" equals the amount entered in "Total Questioned Costs" or "Updated Total Questioned Costs".

NOTE: If Updated Total Questioned Costs is entered, do not validate against Total Questioned Costs field